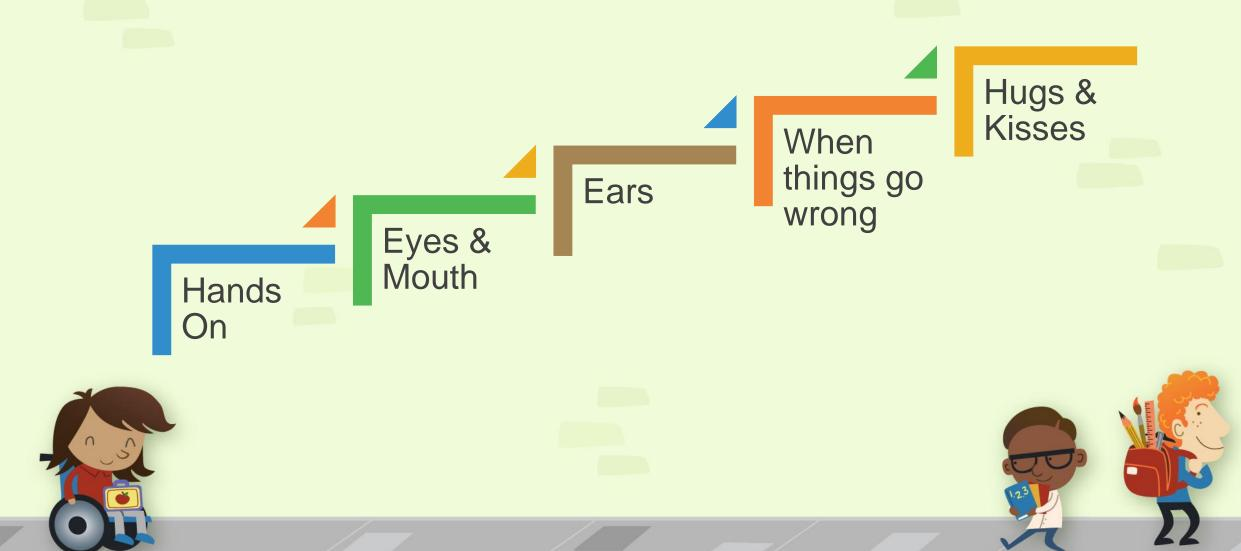
Who remembers our 'How to Love Action Plan from last week? Can you give me an example of each? It could even be from your charts that you should have decorated last week!





IDEAS for your skits:

- Grandma is walking too slowly
- Dad asked you to set the table, you're in the middle of a game
- Mom blames you for your sister's mess
- Your teacher punishes the whole class because one person broke the rules
- The head deacon keeps repeating a specific instruction that you already know how it's done



Ok, let's break into groups of 4. Each group will decide on an example of 2 actions (one loving and one unloving) and play them in 2 skits. You need to work together and agree on what example you want to play and who is going to play each role. The class will boo the unloving actions and will cheer for the loving ones. Optional: Teacher may ask the class which step of the "How to Love" action plan every skit is presenting.

Today we will learn how to use the 'How to Love' Action Plan toward our Schoolmates!

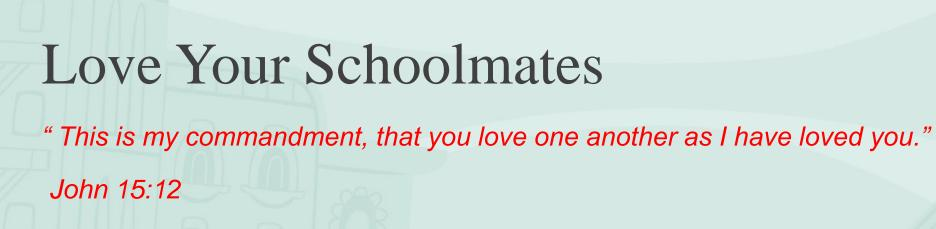


"This is my commandment, that you love one another as I have loved you."

John 15:12

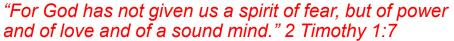


















"How to Love" Action Plan (1) - Hand On

- ✓ Say "No" to bullying.
- √ Volunteer to help someone
- ✓ Say "hi" to someone outside your usual social circle

"How to Love" Action Plan (2) - Eyes & Mouth

<u>Do</u>

✓ Give compliments for the good things you see



Don't

x Look and envy





"But if you have bitter envy and self-seeking ambition in your hearts, do not boast and lie against the truth. This wisdom does not descend from above, but is earthly, sensual, demonic. For where envy and self seeking exist, confusion and every evil thing will be there." James 3:14-16





"How to Love" Action Plan (3) - Ears

<u>Do</u>

✓ Be a good listener. Listening makes you understand others more. It shows your schoolmates your openness and your concern for them.



"Therefore, my beloved brethren, let every man be swift to hear, slow to speak, slow to wrath," James 1:19

Don't

× Gossip



"He who covers a transgression seeks love, but he who repeats a matter separates the best of friends." Proverbs 17:9

"An evildoer listens to wicked lips, and a liar gives ear to a mischievous tongue." Proverbs 17:4





"How to Love" Action Plan (4) – When Things go wrong

<u>Do</u>

- ✓ Focus on what is right
- ✓ Forgive, forget and accept
- ✓ Let go of irritations
- ✓ Learn from what happened
- √ Move ahead

Don't

- x Attach more importance to the bad things that happen
- × Condemn or criticize
- × Try to get even with someone
- × Hold grudges



"not returning evil for evil or reviling for reviling, but on the contrary blessing, knowing that you were called to this, that you may inherit a blessing." 1 Peter 3:9









"How to Love" Action Plan (5) – Hugs & Kisses





Name:	
Date:	

My Loving Actions Chart

	S	M	Т	W	Th	F	S
Hands On							
Eyes & Mouth							
Ears							
When things go wrong							
Hugs and Kisses							

"This is my commandment, that you love one another as I have loved you."

John 15:12

Life Application



- Practice taking loving actions at least once every day toward your schoolmates
- Print this weekly chart and add stickers to decorate it for your awesome loving actions
- Monitor how your charts are getting more decorated ☺ or lesser decorated ☺ week over week
- More decorated charts mean you are doing an awesome job
- Lesser decorated is ok because you will be able to fix it by seeking help from your father of confession or your Sunday school teacher

